





## ELECTRIC MINI EXCAVATOR | 19C-1E

Transport weight: 1827kg Zero Emissions. Lithium-ion Technology.



# 100% electric. Zero emissions.

JCB is leading the way in clean technology and reducing harmful emissions. That's why we are introducing JCB E-TECH, a new generation of electric products with zero emissions at point of use that don't compromise on performance. The new 19C-1E is the first of the electric generation and the industry's first fully electric mini excavator. It lets you do a full day's work on a single charge, giving you access to a whole new world of possibilities.





### **CHOOSE QUIET.**

Low noise levels make the 19C-1E ideal for urban areas, indoor working, 'out-of-hours' working, and allows better communication with co-workers.

#### **CHOOSE SAFE.**

No trailing tethers, zero emissions, low noise levels and other innovative features provide peace of mind for working safely and efficiently.



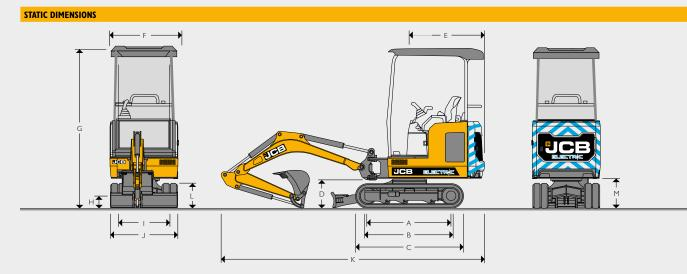
## CHOOSE A FULL DAY'S WORK.

Four lithium-ion batteries power the machine for a full day on a single charge, while three charging options: 110V, 230V & 415V aid versatility.

#### **CHOOSE ECONOMICAL.**

With maintenance-free batteries, minimal daily checks and less servicing, the new 19C-1E will save you time and money. Cab option available in 2021.





STAT	TIC DIMENSIONS		
А	Sprocket idler centres	mm	1218
В	Track length on ground	mm	1220
С	Undercarriage overall length – rubber	mm	1578
	Undercarriage overall length – steel	mm	١578
D	Kingpost clearance	mm	409
Е	Tailswing radius	mm	1103
F	Overall width of superstructure	mm	996
G	Height over canopy	mm	2345
Н	Ground clearance	mm	162
L	Track gauge – retracted/extended	mm	750 – 1110
J	Width over tracks / rubber / steel – retracted	mm	980
	Width over tracks / rubber / steel $\boldsymbol{\varpi}$ extended	mm	1330
Κ	Transport length	mm	3860 – 3815
L	Track height	mm	367
Μ	Counterweight clearance	mm	434

#### POWER SOURCE

Battery Type	Manganese laminated Lithium-ion			
Gross Capacity	19.8 kWh			
System Voltage	48V			
Zero Emissions at point of use				

#### CHARGING

On-board charger allowing direct connection to AC mains power supply			
Indicative Charge Time - 20-80%, subject to environmental conditions.	On-board @ 110V – 10.5 hrs On-board @ 230V – 5 hrs		
Off-board fast charge - 0-100% @ 415V	2.5 hrs		
Charging cable plug type	16A 110V (Yellow) 16A 230V (Blue) 16A 415V (Red)		

MOTOR	
Motor Type	3 Phase AC Permanent Magnet
Motor Power	7kW continuous, 20kW peak
Operating Modes	L: 1200rpm G: 1600rpm H: 1800rpm

UNDERCARRIAGE		
		Retractable
No. of bottom rollers		3
Track width rubber	mm	230
Travel speed – low	kph	2.4
Travel speed – high	kph	4. I
Tractive effort	kN	13.2

#### HYDRAULIC SYSTEM Pump сс 18 Nominal output @ max rpm lpm 42 Excavator/track main relief pressure bar 235 167 Slew main relief pressure bar Auxiliary hydraulic pressure (Aux 1) 200 bar Auxiliary hydraulic pressure (Aux 2) 200 bar Auxiliary hydraulic flow (Aux 1) 32 lpm Auxiliary hydraulic flow (Aux 2) 32 lpm Hydraulic pump Piston

WEIGHTS		
Operating weight	kg	1902
Long dozer	kg	9
Mechanical quickhitch	kg	14
Hydraulic quickhitch (without hoses)	kg	24
Gravemaster dipper	kg	5
Ground bearing pressure (rubber tracks)	kg/cm <sup>2</sup>	0.36
Transport weight (operator weight – 75kg)**	kσ	1827

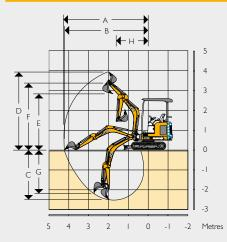
\*Operator weight to ISO 6016 including canopy, rubber tracks, 1100 dipper, 300mm bucket, 75kg operator. \*\*Transport weight to ISO 6016 is mass of the base machine without operator.

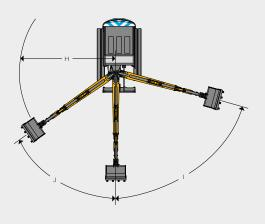
SERVICE CAPACITIES			
Hydraulic system	ltr	28	
Hydraulic tank	ltr	15	

OPERATOR ENVIRONMENT		
Canopy height	mm	1364
Canopy length	mm	1427
Canopy width	mm	978

DOZER		
Dozer length (STD) centre of boss	mm	787
Max. height above ground	mm	239
Dig depth below ground	mm	225
Approach angle	degrees	25.3
Width (without wings)	mm	980
Width (with wings)	mm	1340
Height	mm	234

#### WORKING RANGE





			1100mm Dipper	1344mm Gravemaster Dipper
	Boom length	mm	1800	1800
А	Max. digging reach	mm	4043	4247
В	Max. digging reach on ground	mm	3981	4220
С	Max. digging depth – dozer up	mm	2421	2665
	Max. digging depth – dozer down	mm	2576	2819
D	Max. digging height	mm	3667	3847
Е	Max. dump/load-over height	mm	2637	2818
F	Max. height to dipper nose pivot pin	mm	3154	3335
G	Max. vertical wallcut depth	mm	2139	2375
Н	Min. front swing radius (no offset)	mm	1517	1565
	Min. front swing radius (fully offset)	mm	1196	1236
1	Boom swing left	degrees	75	75
J	Boom swing right	degrees	55	55
	Bucket rotation	degrees	201	201
	Dipper rotation	degrees	126	126
	Bucket tearout (power position)	kN	18	18
	Dipper tearout	kN	9.1	7.9
	Slew speed	rpm	7.9	7.9

EQUIPMENT	
SERVICE AND MAINTENANCE	PROTECTION AND SAFETY
500 hours dig end greasing intervals	ROPS, TOPS & FOGS certified canopy
Grease gun & cartridge	Internal lockable toolbox
Toolkit	+ Protected boom work light
	2GO hydraulic isolation
TRACKS AND UNDERCARRIAGE	Cesar Data Tag (UK ONLY)
230mm short pitch rubber tracks	Disconnect switch
Two speed tracking	Seat belt engaged green beacon
Retractable undercarriage	JCB LiveLink
Extendable dozer blade	Pin pad immobiliser
Heavy duty recoiled tracked tensioners	Polycarbonate front screen protection
Long dozer blade	+ Travel alarm
Auto kick down track motors	•
Auto Kick-up	EXTERNAL EQUIPMENT
	Charging leads 110V
OPERATOR STATION	Charging leads 230V
On-board charger	Fast charge 415V
LED worklights	Standard dipper (mm)
Full audio visual warning systems	Dipper options (mm)
Full control isolation	• Tie down points
12 volt power socket	LED amber beacon
ISO servo controls	• Heavy duty kingpost
Static seat	Exterior mirrors
Electro-proportional thumb controlled dual flow auxiliary	GP & bladed bucket range
Dual patterned controls (ISO/SAE changeover)	Hechanical quick hitch
Vinyl suspension seat	Hydraulic quick hitch incl. pipework
Track lever pedals	Thumb ready dipper

•

#### POWER SOURCE

4 power packs

#### HYDRAULICS

Hydraulic slew travel lock	•
Variable displacement pump	•
Straight line travel circuit	•
ORFS hydraulics	•
Quick release auxiliary couplers	•
Double acting auxiliaries	•
Auxiliary vent	•

STANDARD	٠
OPTIONAL	+

٠

•

•

•

+

•

+

+

+

٠

• + 1100 1100/1344 • • • + + + + +

LIFT CAPACITIES – 230MM RUBBER TRACKS, 1800MM BOOM, 1100MM DIPPER, NO BUCKET.																									
Load Point	int I.5m 2.0m							2.5	im		3.0m				3.5m				Capacity at maximum reach						
	<u>l</u>	<u>l</u>	÷	÷	<u>i</u>	<u>l</u>	÷	÷		ji O	÷	Ē	<u>1</u>	<u>l</u>	Ē	÷	<u>1</u>		÷	Ē	i.		÷	÷	
Height	Extended	Retracted	Dozer Up	Dozer Down	Extended	Retracted	Dozer Up	Dozer Down	Extended	Retracted	Dozer Up	Dozer Down	Extended	Retracted	Dozer Up	Dozer Down	Extended	Retracted	Dozer Up	Dozer Down	Extended	Retracted	Dozer Up	Dozer Down	Distance
m	kg	kg	kg	kg	kg	kg	kg	kg	kg	kg	kg	kg	kg	kg	kg	kg	kg	kg	kg	kg	kg	kg	kg	kg	mm
2.5					520*	417	540*	439*	332*	319*	292*	301*									290*	277	270*	327*	2690
2.0					564*	410	586*	476*	334*	321*	297*	311*	373*	219	341	357*					373*	219	341	357*	3000
1.5					615*	396	634*	615*	402*	298	375*	392*	385*	220	356	375*					296	181	281	349*	3300
1.0	689*	430	837	962*	644*	407	613*	646*	494*	286	461*	482*	395*	218	380	398*	274	170	264	336*	274	170	264	336*	3500
0.5	665	417	789	986*	591	359	634	812*	451	273	454	575*	339	209	390	433*	267	165	272	344*	267	165	272	344*	3500
0	780	490	795	958*	566	359	599	769*	424	267	439	552*	257	205	353	438*					306*	170	328*	332*	3400
-0.5	918*	494	902*	920*	673*	359	590	724*	492*	272	432	532*	371*	214	378	392*					308*	191	313*	324*	3250
-1.0	701*	479	705*	788*	551*	350	559*	596*	424*	266	421*	442*	290*	248*	323*	334*					290*	248*	323*	334*	3000
-1.5	512*	476	480*	527*	460*	360	412*	428*													354*	298	348*	388*	2200
NOISE/ VIBR	ATION																								I9C-IE
Noise and Vibration				Uncertainty					Measure			rement conditions													
Noise at the operator station (LpA)				68 dB				(KpA)			± I dB		ISO 6396: 2008												

Noise emission from the machine (LWA)	87 dB	(KWA)	± I dB	ISO 6395: 1988	
Hand Arm Vibration (m/s²) Tracking duty Low Idle & Excavating duty	<b>≤</b> 2.5	(K)	*	EN ISO 5349-2: 2001	Based upon a test cycle defined in SAE J 1166
Whole Body Vibration (m/s <sup>2</sup> )	0.41	(K)	0.21	ISO 2631-1: 1997	

\* based on 50% uncertainty of measurement

Lift capacity over front.

Lift capacity full circle.

Notes: 1. Lifting capacities are based on ISO 10567, that is: 75% of minimum tipping load or 87% of hydraulic lift capacity, whichever is the less. Lifting capacities marked\* are based on hydraulic capacity. 2. Lift capacities assume that the machine is on firm level ground and equipped with an approved lifting point.

3. A bucket must be fitted when lifting, the weight of this bucket must be deducted from the above lift capacities.

Lift capacities may be limited by local regulations. Please refer to your dealer.
Standard equipment region dependent

ł

÷



100% electric. Zero emissions.

#### Your nearest JCB dealer

**Electric Mini Excavator 19C-1E** 

Transport weight: 1827kg Zero Emissions. Lithium-ion Technology.

JCB Sales Limited, Rocester, Staffordshire, United Kingdom ST14 5JP. Tel: +44 (0)1889 590312 Email: salesinfo@jcb.com Download the very latest information on this product range at: www.jcb.com

©2009 JCB Sales. All rights reserved. No part of this publication may be reproduced, stored in a retrieval system, or transmitted in any form or by any other means, electronic, mechanical, photocopying or otherwise, without prior permission from JCB Sales. All references in this publication to operating weights, sizes, capacities and other performance measurements are provided for guidance only and may vary dependant upon the exact specification of machine. They should not therefore be relied upon in relation to suitability for a particular application. Guidance and advice should always be sought from your JCB Dealer. JCB reserves the right to change specifications without notice. Illustrations and specifications shown may include optional equipment and accessories. All images are correct at time of print. The JCB logo is a registered trademark of J C Bamford Excavators Ltd.



28960 en-GB 10/20 Issue I